

- COTTON
- COCUDAKL
- KAPAS
- COTWASOIL

Kedia Stock & Commodities Research Pvt. Ltd.





Cotton Complex

Commodity	Expiry	Open	High	Low	Close	% Change
COTTONCANDY	31-Jan-25	54760.00	54920.00	54150.00	54830.00	0.94
COCUDAKL	20-Jan-25	2,772.00	2,782.00	2,756.00	2,766.00	1.13
COCUDAKL	20-Feb-25	2,787.00	2,814.00	2,780.00	2,797.00	1.05
		\				
KAPAS	30-Apr-25	1,509.00	1,516.00	1,503.00	1,507.50	0.07
COTWASOIL	20-Jan-25	1,219.40	1,219.40	1,219.40	1,219.40	0.02

International Rates

Commodity	Price	Open	High	Low	% Chg
US COTTON	68.83	68.63	68.86	68.49	1.23
ZCE COTTON	13365.00	13325.00	13425.00	13325.00	-0.74
ZCE COTTON YARN	18425.00	18425.00	18425.00	18425.00	0.00


Cottoncandy prices rose by 0.94% to ₹54,830, supported by increasing cotton yarn demand from garment industries in South India and robust export orders. Despite higher global cotton production for CY 2024-25, projected at 117.4 million bales, India's cotton arrivals in Punjab, Haryana, and Rajasthan dropped 43% until November 30, 2024, compared to last year. This has led to raw material shortages for ginners and spinners, particularly in Punjab, as farmers hold back kapas in anticipation of higher prices. India's cotton consumption for 2024-25 is estimated at 313 lakh bales, while pressing is forecasted at 302.25 lakh bales, as per CAI. Cotton imports for 2024-25 are projected to rise to 25 lakh bales, up from 15.2 lakh bales last year, reflecting a growing dependency on imports. U.S. cotton production for 2024-25 was revised upwards to 14.3 million bales, while global ending stocks are projected to increase by 267,000 bales due to higher supplies in Argentina, the United States, and Pakistan. On the other hand, world consumption is expected to rise by 570,000 bales, driven by increases in India, Pakistan, and Vietnam, despite reduced consumption in China. Technically, the market remains bullish as open interest surged by 3.36% to settle at 400 contracts. Cottoncandy is receiving support at ₹54,340, with the next downside level at ₹53,860. Resistance is now seen at ₹55,110, with a potential upside to ₹55,400 if breached.

Disclaimer: http://bit.ly/2ziDavw

kediaadvisory.com









Commodity	Location	Price	% Chg
29 mm Cotton	राजकोट	25,828.00	-0.35
29 mm Cotton	कादी	25,815.50	-0.02

Open Interest Snapshot

Commodity	Expiry	% Change	% Oi Change	Oi Status
COTTONCANDY	31-Jan-25	0.94	3.36	Fresh Buying

Technical Chart



BUY COTTONCANDY JAN @ 54700 SL 5400 TGT 55000-55300. MCX

Trading Levels

Commodity	Expiry	Close	R2	R1	PP	\$1	\$2
COTTONCANDY	31-Jan-25	54830.00	55400.00	55110.00	54630.00	54340.00	53860.00

Disclaimer: http://bit.ly/2ziDavw

(i) @kediaadvisory







Commodity	Location	Price	% Chg
Cotton Seed Oilcake	आकोला	2,782.40	0.86
Cotton Seed Oilcake	कादी	2,783.35	-0.21

Open Interest Snapshot

Commodity	Expiry	% Change	% Oi Change	Oi Status
COCUDAKL	20-Jan-25	1.13	-17.31	Short Covering
COCUDAKL	20-Feb-25	1.05	19.59	Fresh Buying

Technical Chart



BUY COCUDAKL JAN @ 2740 SL 2700 TGT 2785-2810. NCDEX

Trading Levels


Commodity	Expiry	Close	R2	R1	PP	\$1	\$2
COCUDAKL	20-Jan-25	2,766.00	2794.00	2768.00	2768.00	2754.00	2742.00
COCUDAKL	20-Feb-25	2,797.00	2831.00	2797.00	2797.00	2780.00	2763.00

Disclaimer: http://bit.ly/2ziDavw











Commodity	Location	Price	% Chg
Kapas	राजकोट	1,435.70	0.08
Kapas	कादी	1,444.95	0.14

Open Interest Snapshot

Commodity	Expiry	% Change	% Oi Change	Oi Status
KAPAS	30-Apr-25	0.07	0.10	Fresh Buying

Technical Chart



BUY KAPAS APR @ 1500 SL 1485 TGT 1515-1525. NCDEX

Trading Levels


Commodity	Expiry	Close	R2	R1	PP	S 1	\$2
KAPAS	30-Apr-25	1,507.50	1522.00	1515.00	1509.00	1502.00	1496.00

Disclaimer: http://bit.ly/2ziDavw













Commodity	Location	Price	% Chg	
Cotton Wash Oil - Kadi	कादी	1,206.50	-0.11	

Open Interest Snapshot

Commodity	Expiry	% Change	% Oi Change	Oi Status
COTWASOIL	20-Jan-25	0.02	0.00	Short Covering

Technical Chart



BUY COTWASOIL JAN @ 1215 SL 1205 TGT 1225-1235. NCDEX

Trading Levels

Commodity	Expiry	Close	R2	R1	PP	S 1	\$2
COTWASOIL	20-Jan-25	1,219.40	1220.00	1220.00	1220.00	1220.00	1220.00

Disclaimer: http://bit.ly/2ziDavw



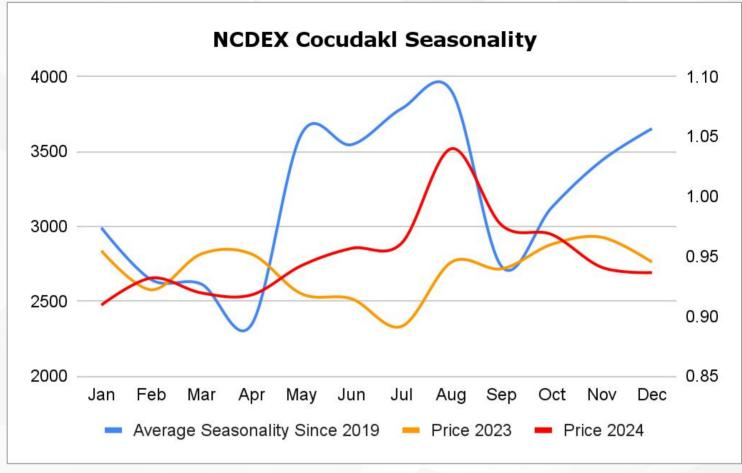


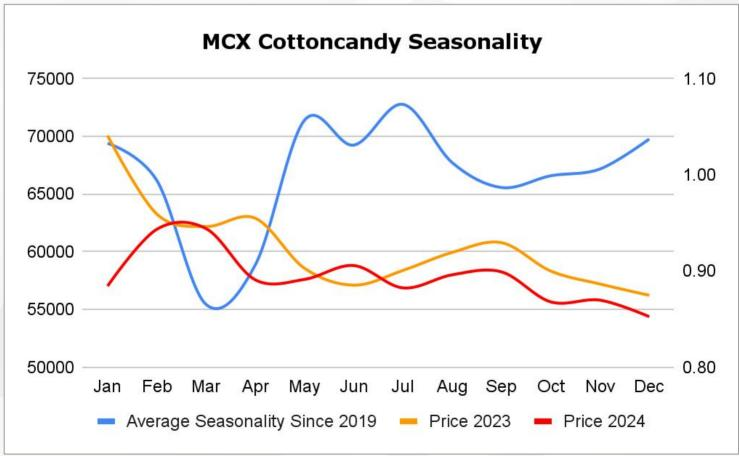












Disclaimer: http://bit.ly/2ziDavw











This Report is prepared and distributed by Kedia Stocks & Commodities Research Pvt Ltd. Our SEBI REGISTRATION NUMBER - INH000006156. for information purposes only. The recommendations, if any, made herein are expressions of views and/or opinions and should not be deemed or construed to be neither advice for the purpose of purchase or sale through KSCRPL nor any solicitation or offering of any investment /trading opportunity. These information/opinions/ views are not meant to serve as a professional investment guide for the readers. No action is solicited based upon the information provided herein. Recipients of this Report should rely on information/data arising out of their own investigations. Readers are advised to seek independent professional advice and arrive at an informed trading/investment decision before executing any trades or making any investments. This Report has been prepared on the basis of publicly available information, internally developed data and other sources believed by KSCRPL to be reliable. KSCRPL or its directors, employees, affiliates or representatives do not assume any responsibility for or warrant the accuracy, completeness, adequacy and reliability of such information/opinions/ views. While due care has been taken to ensure that the disclosures and opinions given are fair and reasonable, none of the directors, employees, affiliates or representatives of KSCRPL shall be liable for any direct, indirect, special, incidental, consequential, punitive or exemplary damages, including lost profits arising in any way whatsoever from the information/opinions/views contained in this Report. The possession, circulation and/or distribution of this Report may be restricted or regulated in certain jurisdictions by appropriate laws. No action has been or will be taken by KSCRPL in any jurisdiction (other than India), where any action for such purpose (s) is required. Accordingly, this Report shall not be possessed, circulated and/ or distributed in any such country or jurisdiction unless such action is in compliance with all applicable laws and regulations of such country or jurisdiction. KSCRPL requires such a recipient to inform himself about and to observe any restrictions at his own expense, without any liability to KSCRPL. Any dispute arising out of this Report shall be subject to the exclusive jurisdiction of the Courts in India.



KEDIA STOCKS & COMMODITIES RESEARCH PVT LTD

Mumbai, India

SEBI REGISTRATION NUMBER - INHO00006156

For more details, please contact: +91 93234 06035 / 96195 51022

Email: info@kediaadvisory.com

Regd.Off.: 1, 2, 3 & 4, 1st Floor, Tulip Bldg, Flower Valley Complex, Khadakpada Circle, Kalyan-(W), Mumbai-421301